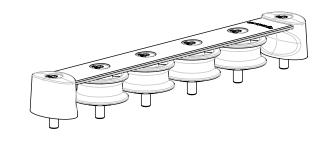
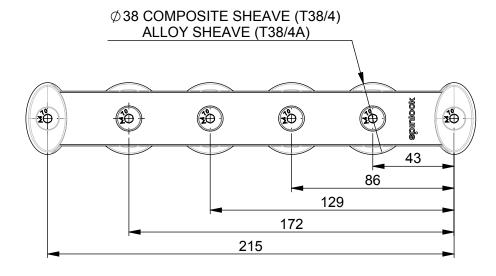


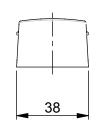
**BISECTED ROPE ENTRY** 

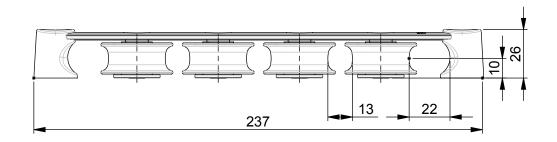
**STRAIGHT ROPE ENTRY** 

DEFLECTION ANGLE, 'A'	MAX ROPE TENSION (KG)			
\ /	(IXO)			
10	3440			
15	2300			
30	1160			
45	780			
60	600			
90	420			











FUSION OF THE DRAWING SCALE AND ALWAYS
CHECK DIMENSIONS BEFORE DRILLING.



THIS DRAWING IS PROTECTED BY COPYRIGHT. ANY USE IS FORBIDDEN WITHOUT THE WRITTEN CONSENT OF SPINLOCK.

	ALL DIMENSIONS IN MM		
<u> </u>	SCALE	PAGE SIZE	DATE

2018

LINE SIZE: 6-12mm **FASTENERS** M6 CSK

PRODUCT CODE WEIGHT T38/4 T38/4A

MAX LOAD MAX LOAD PER UNIT 190g 600kg 1200kg 267g 600kg 1200kg

SPT@SPINLOCK.CO.UK